
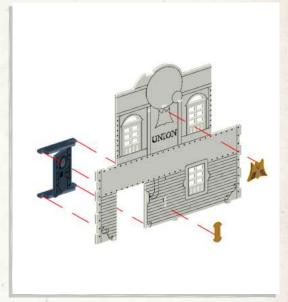


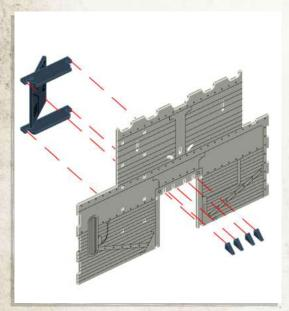


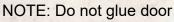
Warning: Pushing parts out by hand may cause damage. Parts may need careful removal from the MDF boards with a scalpel, and light sanding of any rough edges. We recommend testing assembling sections before permanently gluing together.






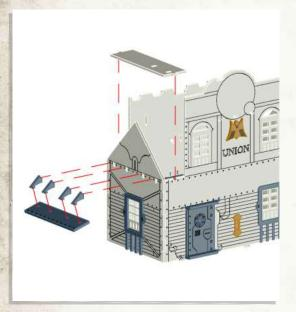
NOTE: Do not glue door












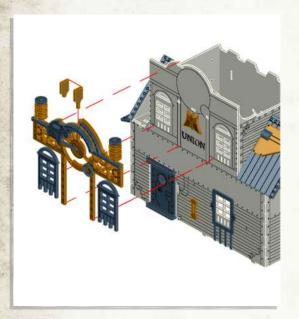







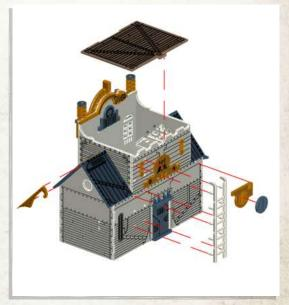


Warning: Pushing parts out by hand may cause damage. Parts may need careful removal from the MDF boards with a scalpel, and light sanding of any rough edges. We recommend testing assembling sections before permanently gluing together.









NOTE: Do not glue roof








NOTE: Repeat
























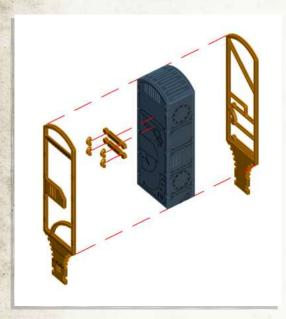




NOTE: Carefully bend to fit onto both sides






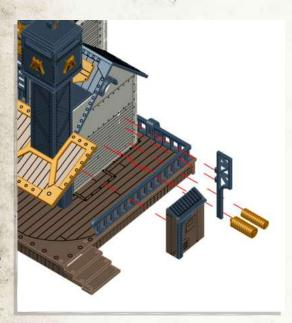






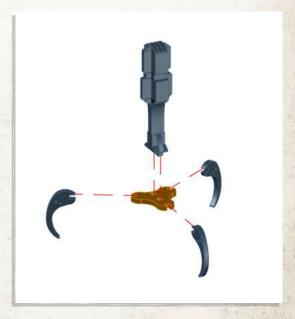









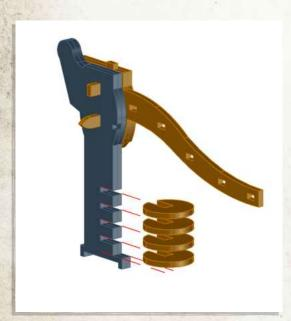







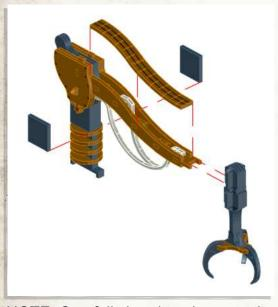












NOTE: Carefully bend to glue onto the curved edge

