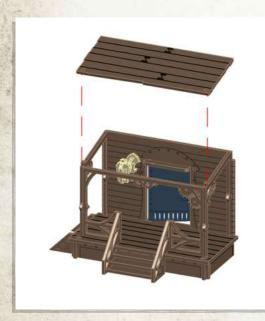



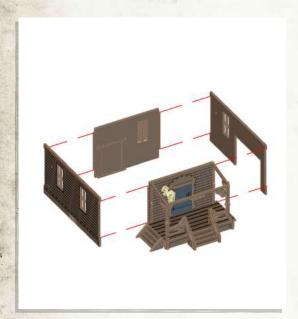


NOTE: Fit the door between the two door hinge holes without glue

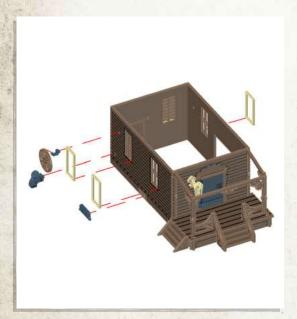










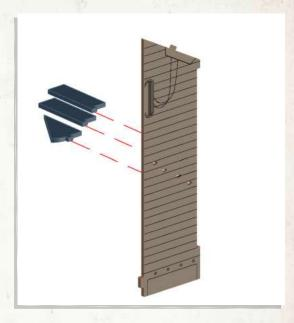











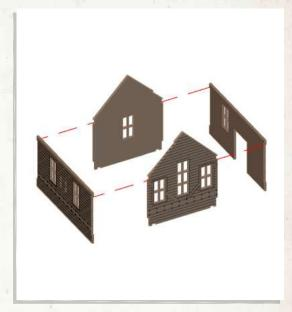





















Warning: Pushing parts out by hand may cause damage. Parts may need careful removal from the MDF boards with a scalpel, and light sanding of any rough edges. We recommend testing assembling sections before permanently gluing together.





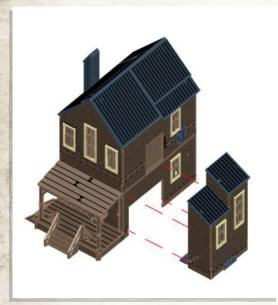




NOTE: Do not glue







NOTE: Only glue to the lower wall



