

Dunsmouth - Street Scatter - Assembly Guide

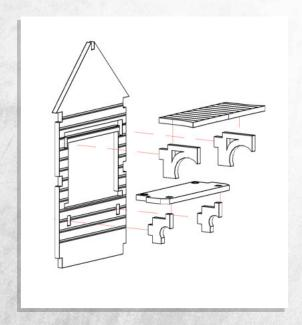
Warning: Pushing parts out by hand may cause damage. Parts can be removed from the MDF boards with a scalpel, and light sanding of any rough edges. We recommend testing assembling sections before permanently gluing together.

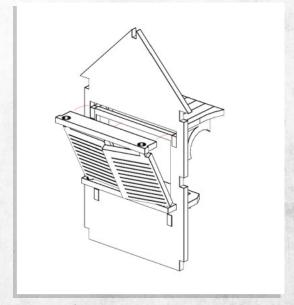


NOTE: Repeat for all lamposts



NOTE: Repeat for all lamposts



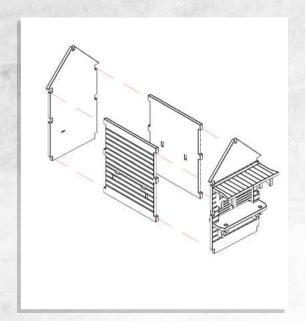


NOTE: Do not use glue on the shutter doors.

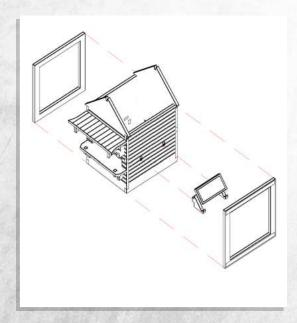


Dunsmouth - Street Scatter - Assembly Guide

Warning: Pushing parts out by hand may cause damage. Parts can be removed from the MDF boards with a scalpel, and light sanding of any rough edges. We recommend testing assembling sections before permanently gluing together.












Dunsmouth - Street Scatter - Assembly Guide

Warning: Pushing parts out by hand may cause damage. Parts can be removed from the MDF boards with a scalpel, and light sanding of any rough edges. We recommend testing assembling sections before permanently gluing together.





NOTE: Do not use glue on roof



